





Infeed conveyor unit

Weighing conveyor unit

1 For AD-4961-2KD-2035, accuracys depend on product shape / condition and instlation positioning

Base unit

Control unit



By inputting throughput (products per minute) or belt speed (m/min), optimal weighing conditions can be automatically set, allowing for precision weighing without inputting various settings.

## New functions

#### 1. Feedback control

This function outputs the difference from the target value in filling and packing machines when there is a difference between the target and actual values (pulse width output method using DO output and zone output method using multiple DO outputs).

#### 2. Weighing Mode

#### Addtion of Optimal Mode

Optimal mode extends the sampling time to ensure accuracy.

This mode is effective for measurement of small, light products and long (dimension) products.

Note: The judgment timer is extended leading to a throughput that is lower than standard judgment processing.

Additionally, rejection processing may not be received in time due to delayed judgment output of rejectors connected at subsequent stages.

#### 3. Target weight tracking

The target weight tracking function calculates a moving average for weighing values and sets a new target value based on the target, high limit and lower limit values and the settings for the target weight tracking. This function allows the checkweigher to perform checkweighing while tracking changes in weight of the products. Select "Enable" to use the target weight tracking function.

#### 4. Reject confirmation

Reject confirmation is a function for monitoring products using a photosensor that is attached to the ending side of the flow, such as the passing or discharging side of a rejector. Allows users to check for errors in which products other than those specified pass as OK.

#### 5. DO (Digital Output) additional features

Consecutive Fail, Error Output, Total Number Count, Conforming Item Count Bin Full, Reject Confirmation

#### 6. DI (Digital Input) additional features

Air Pressure Error, Bin Full, Emergency Stop, Reject Confirmation

#### 7. Dump Printing

Print raw data summary results or statistical data on an RS-232C connected printer capable of dump printing (such as the AD-8126).

Print the raw summary data or weighing data from processing small numbers (approximately 100pcs/min or less).

Data can be sent to a serial connected computer if desired.

#### 8. Serial connection

Weighing results transmitted by RS-232C after each measurement.



#### **Operational history**

The history of configuration changes can be recorded and displayed. Suitable for use in HACCP programs along with the weighing history function.

Users can be registered and their scope of permitted operations controlled according to 4 management levels.

- [ Operator ]
- [ Supervisor ]
- [ Quality Manager ]
- [ Administrator ]

By assigning each user to the appropriate level of access, inadvertent operations can be avoided.\*2

"Operator" is set when the power is turned on.

perational History					
re:	Litter Tharm	No.	(im)	Desil	
2013/8/19	1250 Admit	1.001	Shakiley Time	1.000 + 2.000	
2013(8/10	15:50 Acmin	1.001	Lign		
2013/8/19	15.51 Admin	1-001	Language	0.1	
2013/8/19	15-54 Operator	1.001	Lignal		
2013/6/19	15.55 Married	1.001	Logie .		
2013/8/19	15-50 Million	1.001	Degei-	57.00 + 100.00	
2013/8/19	18:00 Operation	1.001	Logical		
2013;8:19	TE:00 Historians	1.001	Login		
2013/0/19	15:00 Automore	1-001	Statuto Wer-	10.00 + 5.00	
2013/4/19	18.00 Operator	1-001	Ligout		
2013/0/19	18-01-Admin	1-001	Liner		

#### Weighing history

Weighing results are automatically recorded in a USB flash drive during weighing. Output data: date, time, group product number, weight data and judgments.

#### Weighing history output example:

Only USB memory formatted in FAT32 can be used. The weighing history that is outputed to the USB memory is saved in the memory root in CSV format.

ate	Time	Group / Product number	Weight	Judgment
2016	/10/3, 19:	46:20, 78, 01–00	1, 95.5, Ex	t 2
2016/10/3, 19:46:16, 54, 01–001, 105.1, Ext 1				
		46:12,60,01-00		
		46:08, 56, 01-00		
2016	/10/3,19:	46:04, 52, 01-00	1, 0.0, Dete	ect Two
2016	/10/3,19:	46:00, 58, 01-00	1, 70.5, Ur	Ider
2016	/10/3,19:	45:56, 54, 01-00	1, 150.1, C	ver
2016	/10/3,19:	45:52,40,01-00	1, 100.05,	ок

#### **USB** memory

Approx. 6MB memory size is required for 8 hours operation at the maximum throughput (320pcs/min.) Approx. 7GB memory size is required for 24 hours 365 days operation. \*USB Flash Drive not included.

D



Equipped with Modbus RTU/Modbus TCP as standard. With Modbus communication, seamless connection can be easily achieved. Operations such as stop and start weighing, collecting data and changing product can all be set from an external device.



Rejector output, alarm output, metal detector input, RS-232C, TCP/IP and USB interfaces are equipped as standard. Storing data in a USB flash drive or outputting to a printer are also possible.



Histogram, X/R control charts and summary reports can be outputted to a PostScript printer via Ethernet.




Various summary data such as histograms (frequency including defects), X charts, R charts, total summaries, and others are available. You can visually confirm fluctuation of weighing results and adjust your manufacturing machine accordingly.

## Histogram, control charts and summary reports

After weighing, press the PDF key on the summary display. A PDF report is outputted to a USB flash drive.

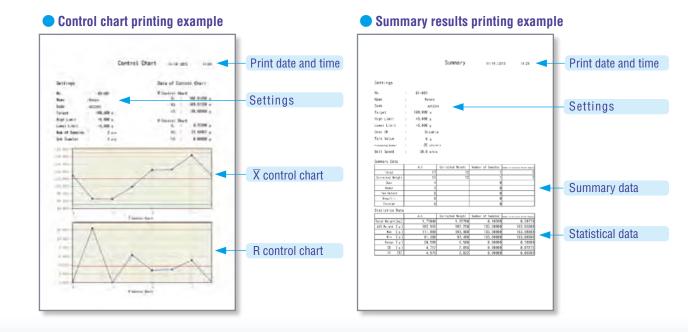
The same reports can be printed out by pressing the PRINT key when a PostScript printer is connected to the checkweigher.



11111

#### Histogram printing example

..........





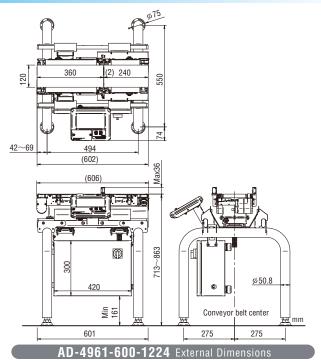
Weighing history and operation history are stored in a USB flash drive. You can also output histogram, X/R control charts or summary data to a USB flash drive in PDF format. A USB flash drive needs to be inserted before weighing.

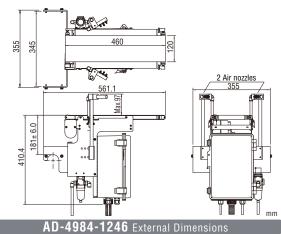
\*USB Flash Drive not included.

# AD-4961-600-1224 Capacity 600g

## 600g Conveyor belt width 120mm

<b>Specifications</b>		
Model	AD-4961-600-1224	
Capacity	600g	
Resolution	0.01g	
Accuracy (3o)*1	0.08g	
Max. throughput	400pcs/min	
Conveyor belt width	120mm	
Conveyor length	Weighing: 240mm Infeed: 360mm	
Transport medium	Urethane belt	
Conveyor belt speed	15 to 120m/min	
Max. product dimensions	Length: 22 to 200mm Width: 120mm	
Weighing sensor	Strain gauge load cell	
Display	7inch touch panel color display (WVGA)	
Operation method	Touch panel (resistive film type), operation buttons	
Number of recorded items	1,000 items (10 groups x 100 items)	
Communication functions	Modbus TCP / Modbus RTU / RS-232C/485 (selectable) / TCP/IP (PostScript printer) /	
	USB (for PostScript printer, USB memory, data storage, image import use)*3	
External input	Non-voltage contact input 4 points	
External output	Relay output 8 points	
Dust/water resistance specifications	IP65	
Operation temperature/humidity range	-5 to 40°C/ humidity below 85% (with no condensation)	
Power supply *4	Single phase AC100 to 240V (+10% / -15%), 50/60Hz 180VA	
External dimensions *2	Length: 700mm / Width: 660mm / Height: 710 to 860mm	
Weight *2	Approx. 35kg	
Material	Display : ABS resin	
	Conveyor unit : Aluminum (alumite coating) and PP resin	
	Control box : Stainless steel	
	Base unit : Stainless steel	





0.00

TD

AD-4961-600-1224 with optional display stand, tower light, anti-static breeze break and air jet rejector

\*1 Depends on the shape and the condition of the product and installation environment.

\*2 Values for external dimensions and weight are for the standard condition without rejector. \*3 USB memory must be formatted to FAT32.

\*4 Please prepare a Ø4-7mm power cable.

## Anti-static breeze break

#### for AD-4961-600-1224

AD-4961-11-1224 Length: 320mm, Width: 263mm Three stage pass height adjustable: 60mm, 105mm, and 150mm Material: PVC anti-static plate

#### Air jet rejector for AD-4961-600-1224 AD-4984-1246

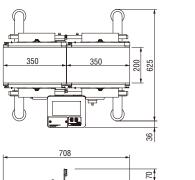
Three-way rejection (two air nozzles) Screening capability: 400pcs/min. Please prepare an air compressor with a  $\varphi$ 10mm air tube for connection to the filter regulator of the rejector. Air supply: 0.5Mpa, 2.6NL/time

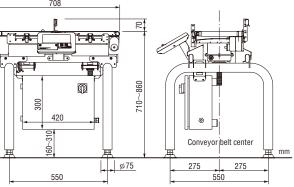




		ica		
20	CIT	02	TIO	ne
		IUa	чU	

Model	AD-4961-2KD-2035
Capacity	500g / 2,000g
Resolution	0.01g / 0.1g
Accuracy (3 $\sigma$ ) <sup>*1</sup>	0.08g / 0.18g
Max. throughput	320pcs/min
Conveyor belt width	200mm
Conveyor length	350mm
Transport medium	Urethane belt
Conveyor belt speed	15 to 120m/min
Max. product dimensions	Length: 30 to 300mm Width: 200mm
Weighing sensor	Strain gauge load cell
Display	7inch touch panel color display (WVGA)
Operation method	Touch panel (resistive film type), operation buttons
Number of recorded items	1,000 items (10 groups x 100 items)
Communication functions	Modbus TCP / Modbus RTU / RS-232C/485 (selectable) / TCP/IP (PostScript printer)
	/ USB (for PostScript printer, USB memory, data storage, image import use)*3
External input	Non-voltage contact input 4 points
External output	Relay output 8 points
Dust/water resistance specifications	IP65
Operation temperature/humidity range	–5 to 40°C/ humidity below 85% (with no condensation)
Power supply *4	Single phase AC100 to 240V (+10% / -15%), 50/60Hz 180VA
External dimensions *2	Length: 700mm / Width: 660mm / Height: 710 to 860mm
Weight *2	Approx. 35kg
Material	Display : ABS resin
	Conveyor unit : Aluminum (alumite coating) and PP resin
	Control box : Stainless steel
	Base unit : Stainless steel



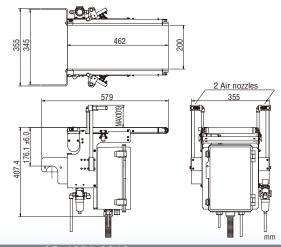


#### AD-4961-2KD-2035 External Dimensions

\*1 Depends on the shape and the condition of the product and installation environment. \*2 Values for external dimensions and weight are for the standard condition without rejector.

\*3 USB memory must be formatted to FAT32.

\*4 Please prepare a  $\varnothing$  4-7mm power cable.



AD-4984-2046 External Dimensions

#### Air jet rejector for AD-4961-2KD-2035 AD-4984-2046

Three-way rejection (two air nozzles) Screening capability: 320pcs/min. Please prepare an air compressor with a 10mm air tube for connection to the filter regulator of the rejector. Air supply: 0.5Mpa, 2.6NL/time

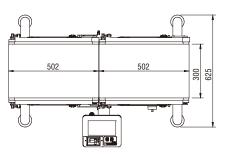


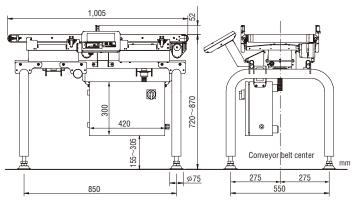
AD-4961-2KD-2035 Checkweigher with flipper rejector



#### **Specifications**

Model	AD-4961-6K-3050
Capacity	6,000g
Resolution	0.1g
Accuracy (3 $\sigma$ )*1	1.0g
Max. throughput	145pcs / min
Conveyor belt width	300mm
Conveyor length	500mm
Transport medium	Urethane belt
Conveyor belt speed	10 to 80m / min
Max. product dimensions	Length: 80 to 450mm Width: 300mm
Weighing sensor	Strain gauge load cell
Display	7inch touch panel color display (WVGA)
Operation method	Touch panel (resistive film type), operation buttons
Number of recorded items	1,000 items (10 groups x 100 items)
Communication functions	Modbus TCP / Modbus RTU / RS-232C/485 (selectable) / TCP/IP (PostScript printer)
	/ USB (for PostScript printer, USB memory, data storage, image import use)*3
External input	Non-voltage contact input 4 points
External output	Relay output 8 points
Dust/water resistance specifications	IP65
Operation temperature/humidity range	–5 to 40°C/ humidity below 85% (with no condensation)
Power supply *4	Single phase AC100 to 240V (+10% / -15%), 50/60Hz 180VA
External dimensions *2	Length: 1005mm / Width: 736mm / Height: 720 to 870mm
Weight *2	Approx. 50kg
Material	Display : ABS resin
	Conveyor unit : Aluminum (alumite coating) and PP resin
	Control box : Stainless steel
	Base unit : Stainless steel





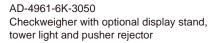
AD-4961-6K-3050 External Dimensions

\*1 Depends on the shape and the condition of the product and installation environment.

\*2 Values for external dimensions and weight are for the standard condition without rejector.

\*3 USB memory must be formatted to FAT32. \*4 Please prepare a Ø4-7mm power cable.





0.0

AD

20

dis.

£13

# **Options**

#### **Display stand** AD-4961-01

The display is attached on the opposite side from the standard display position, across from the user. The display is located approx. 310mm above the conveyor belt.



#### **Tower light** AD-4961-02

Highly visible three color LED tower light. Easy configuration with the AD-4961 checkweigher using DO (Digital Output) map setting.

\*AD-4961-01 display stand is required to install this option. \*Dust and water resistance level is IP53.

#### Anti-static upper breeze break AD-4961-11

Anti-static breeze break prevents air currents to the weighing conveyor and static electricity to achieve accurate weighing. Clearance between the conveyor belt and the breeze break is 135mm. Usage together with the lower breeze break is recommended. Material : PVC anti-static plate



\*This option is for AD-4961-2KD-2035.

#### Lower breeze break AD-4961-12

Prevents air currents from underneath the system to ensure accurate weighing. Usage together with the upper breeze break is recommended. Material : Stainless steel

\*This option is for AD-4961-2KD-2035.

#### **Cross plate** AD-4961-13

Eliminates gaps between infeed conveyors and weighing conveyors to transfer products smoothly. Suitable for weighing small products. Material : Stainless steel

\*This option is for AD-4961-2KD-2035.

#### **Product guide** AD-4961-14

Installed on both infeed and weighing conveyors. Adjusts products to be conveyed on the center of both conveyors.

Applicable product width is from 50mm to 100mm. Material : Stainless steel

\*This option is for AD-4961-2KD-2035.





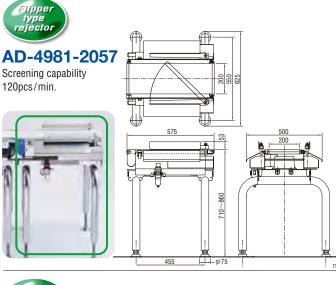
Installation image



## Rejector for AD-4961-2KD-2035

Please prepare an air compressor with a Ø6mm air tube for connection to the filter regulator of the rejector.

Air supply: 0.5MPa. 0.1NL/time







AD-4982-2035 Screening capability 150pcs/min. 116



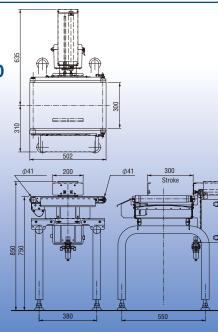
## Rejector for AD-4961-6K-3050

Please prepare an air compressor with a Ø6mm air tube for connection to the filter regulator of the rejector.

Air supply: 0.5MPa, 3.0NL/time







# **Unit supply** We supply checkweigher modules individually, allowing you to build a weighing system which

#### Weighing unit AD-4961-2K-WU

High accuracy digital output module. Stopper mechanism protects the load cell from overload.

Easy connection to the AD-4961-CNT control unit. Dust and waterproof to IP65. Motor cable included.



#### Motor base unit AD-4961-2035-MOB

Motor unit is pre-installed.

the AX-KO4223-080 cable.

and the weighing conveyor.



#### Weighing conveyor unit AD-4961-2035-WCV

A conveyor unit with balance adjusted pulleys enables accurate weighing. \*Different from the infeed conveyor unit.

2 sets are required for the infeed conveyor

#### Color touch panel display unit AD-4961-DISP

7 inch color touch panel display with a USB memory port. Easy connection to the AD-4961-CNT control unit.

10

#### **Control unit** AD-4961-CNT

Water and dust proof to IP65.

#### **Communication functions:**

Modbus TCP/Modbus RTU (RS485) RS232C/RS485 (selectable) TCP/IP for PostScript printer USB(USB memory for storing data, capturing images and connection to a PostScript printer.)

#### **Base functions:**

Item registration: 1000 items Non-voltage inputs: 4 points Relay outputs: 8 points Power supply: Single phase AC100-240V

Load cell connection: Please use the AD-4961-2K-WU



2 sets of AD-4961-UF are installed on the base unit.




Photo sensor with attachment AD-4961-81-2K



# fits your production lines.

Attachment for the display unit AD-4961-80-2K



Motor cable for the infeed conveyor AX-KO4223-080



## Maintenance kit for AD-4961-2KD-2035 AD-4961-2035-MNT

The maintenance kit contains disposable parts that need to be replaced periodically. These maintenance parts are easy to replace, so system downtime can be minimized.



Replacing a belt

Replacing a gear

Replacing a conveyor

Replacing a gear motor

Weighing conveyor belt : 1pc	
Photo sensor without reflector : 1pc	
Motor unit (including a plastic gear) : 1unit ———— Plastic gears : 5pcs ————————————————————————————————————	

Both the drive pulley and the idle pulley are balance adjusted, so they can be installed to either the infeed conveyor or the weighing conveyor.

The pulleys that were originally installed to the infeed conveyor should not be installed to the weighing conveyor.



A&D Company, Limited 3-23-14 Higashi-Ikebukuro, Toshima-ku,Tokyo 170-0013 JAPAN Telephone:[81] (3) 5391-6132 Fax:[81] (3) 5391-6148 http://www.aandd.jp

**A&D ENGINEERING, INC.** 1756 Automation Parkway, San Jose, CA 95131 U.S.A. Telephone:[1] (408) 263-5333 Fax:[1] (408) 263-0119

A&D Australasia Pty Ltd. 32 Dew Street, Thebarton, South Australia 5031 AUSTRALIA Telephone:[61] (8) 8301-8100 Fax:[61] (8) 8352-7409

A&D INSTRUMENTS LTD. Unit 24/26 Blacklands Way Abingdon Business Park, Abingdon, Oxon OX14 1DY UNITED KINGDOM Telephone:[44] (1235) 550420 Fax:[44] (1235) 550485

<German Sales Office> Hamburger Straße 30 D-22926 Ahrensburg GERMANY Telephone:[49] (0) 4102 459230 Fax:[49] (0) 4102 459231

#### A&D KOREA Limited

817, Manhattan Bldg., 33, Gukjegeumyung-ro 6-gil, Yeongdeungpo-gu, Seoul, 07331, KOREA Telephone:[82] (2) 780-4101 Fax:[82] (2) 782-4264

A&D RUS CO., LTD. Vereyskaya str.17, Moscow, 121357 RUSSIA Telephone:[7] (495) 937-33-44 Fax:[7] (495) 937-55-66

A&D Instruments India Private Limited 509 Udyog Vihar Phase V Gurgaon-122 016, Haryana, INDIA Telephone:[91] (124) 471-5555 Fax:[91] (124) 471-5599